Sightseer





- Powered patio awning with LED lighting and metal wrap
- · One-piece fiberglass roof
- Corian® galley countertops, sink covers, and decorative backsplash
- Versa easy-swivel driver's seat
- Available exterior entertainment center
- Available powered StudioLoft™ bed
- Motoraid supplemental hot water and heating system
- New 10" dash radio/Bluetooth® multimedia system
- Dash workstation with USB cable connection



Set Your Sights On Stunned

As you travel coast to coast in your Sightseer,® some of the most enticing sights are right inside your coach. Enjoy four new interiors, new vinyl tile floor covering, and a high-polished Corian® galley countertop. Three triple-slide floorplans provide a wide array of residential features, such as the inLounge™ extendable sectional

sofa in the 35G and a cabinet with an electric fireplace in the 36Z. All three floorplans feature a private master bedroom with an available king bed, and a powered StudioLoft bed can be added above the cab for additional sleeping space. No matter where your travels take you, you'll always be surrounded by comfort and style in your Sightseer.







The Sightseer greets you with a nicely sized lounge in three floorplans, fit for you and your family. The 33C offers the Comfort Sofa Sleeper or the available Rest Easy® sofa, a recliner, and the Glide & Dine™ dining table with a built-in buffet. Select the 36Z for a standard Rest Easy sofa and the BenchMark® dinette. For the best of both worlds, select the 35G with the inLounge™ with two movable pedestal tables that is a dinette and sectional sofa all in one. Each lounge is arranged to provide excellent viewing of the entertainment center with an HDTV. MCD solar/blackout roller shades on select windows and LED interior lighting create a comforting atmosphere, while the electric fireplace (NA 33C) helps set the mood. If you travel with guests, the available StudioLoft is a nice addition providing an additional sleeping space that tucks into the ceiling when not in use.











































The galley presents you with a stunning workspace that starts with Corian high-polish solid-surface countertops with a decorative backsplash and matching sink covers. Standard appliances include a recessed three-burner range top and a microwave/convection oven that cooks and browns like a conventional oven in less time. A four-door refrigerator with an icemaker in the 33C and 35G provides ample cold storage, or you can select the 36Z for a two-door residential refrigerator/freezer that also includes an icemaker.









Each floorplan features a slideout, ample wardrobe space, and an available walkaround king bed. The 35G comes standard with a powered queen bed that adjusts for sleeping, reading, or watching the HDTV. It features the Ideal Rest® Nouveau™ digital comfort control mattress that provides individual firmness control on each side of the bed. The powered bed and comfort control mattress is also available in a king size in the 35G.









Slide behind the wheel and feel the power of the V10 SEFI engine with a TorqShift,™ six-speed automatic transmission that gives you confidence to climb hills and tow vehicles with ease. The 10" multimedia system not only assists with backing up, it doubles as a touchscreen for the radio, optional SiriusXM® radio (includes a 90-day trial subscription), and any Bluetooth® connected devices. The Primera® cab seats provide cushioning for extensive travel and are available with a passenger seat footrest for additional relaxation support.









The 36Z offers two powered awnings on the passenger side providing shade for you and all your friends as you enjoy the fresh air. For another reason to spend time outdoors, add the available Exterior Entertainment Center with an HDTV and two stereo speakers. Full-body paint comes standard, with four exciting paint schemes to capture your personality.

















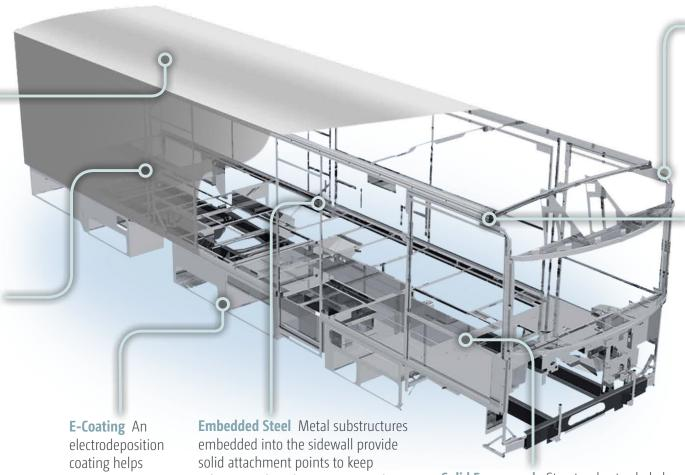


Fiberglass Roof

The crowned, one-piece fiberglass roof is backed by a 10-year limited parts-and-labor roof skin warranty.

Thermo-Panel® Sidewalls

By layering fiberglass and high-density block foam insulation with welded aluminum support structures, we create some of the industry's strongest, most durable and lightweight sidewalls.



Laser-Cut Tubing

Precision laser cutters create precise joints in structural steel that are stronger and require less welding.

Interlocking Joints

Specially engineered interlocking joints connect the floor. sidewalls and roof where competitors often rely on simple screws to bear the weight.

protect critical steel components. cabinets and appliances mounted securely in place.

Solid Framework Structural extruded aluminum creates an extremely strong solid frame.



Every coach—from our smallest Class C to our largest diesel-pusher model—is built to Winnebago's® legendary SuperStructure® construction design. It's a process developed and refined over more than 50 years of building some of the strongest, most durable coaches in the industry.





TESTING Before rolling out of our factories, every coach undergoes an extensive 113-point inspection. Each coach also passes a high-pressure water test that simulates rain at a rate of 50-inches per hour to check for leaks. During the design process, our computer simulations, physical testing center, and rigorous test track ensure each model is built to last.

DETAILS At Winnebago, we treat the features you can't see with the same care as the ones you can. Look in the access panels of some of our competitors' coaches and you'll see loose insulation and wires haphazardly strewn about. Winnebago maintains a clean fit and finish throughout so your coach will last for the long haul.

BUILT IN-HOUSE We process and finish key aluminum parts.

We rotocast our own plastic components. In fact, we manufacture most of our own parts so they are designed to fit the space, rather than fitting the space to an awkward off-the-shelf component size.























TAKE A TOUR We're proud of our processes, state-of-the-art facilities, and the people who make Winnebago number one. We invite you to visit our complex in Forest City, lowa, for a firsthand look at the dedication and technology behind every motorhome we build.

Call **(641) 585-6936** or **(800) 643-4892** or visit us online at **WinnebagoInd.com/company/visit** for more information.











Reflection





Winnebago® reserves the right to change décor materials and specifications without notice or obligation.



Autumn Ridge











Primera Feature Fabric Bedspread Corian Countertop Vinyl Tile Flooring







Honey Cherry Coffee-Glazed Vienna Maple

Glazed Driftwood

Winnebago® reserves the right to change décor materials and specifications without notice or obligation.



Nantucket





Honey Cherry



Coffee-Glazed Vienna Maple



Glazed Driftwood

Winnebago® reserves the right to change décor materials and specifications without notice or obligation.





Serene







Coffee-Glazed Vienna Maple

Glazed Driftwood

Winnebago® reserves the right to change décor materials and specifications without notice or obligation.



Honey Cherry



The Sightseer comes standard with four full-body paint options.



Black Walnut FULL-BODY PAINT



Cloud FULL-BODY PAINT



Cayenne FULL-BODY PAINT



CreamFULL-BODY PAINT

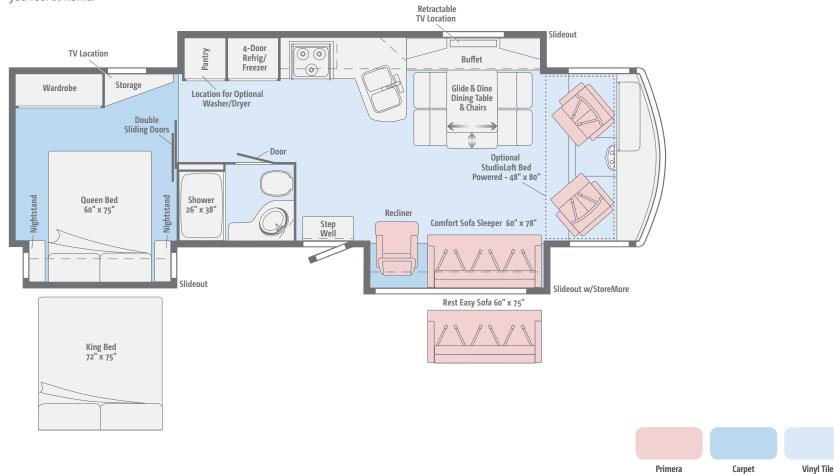




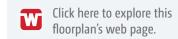


33C

With furniture options ranging from a recliner to the available Rest Easy sofa, the 33C makes you feel at home.

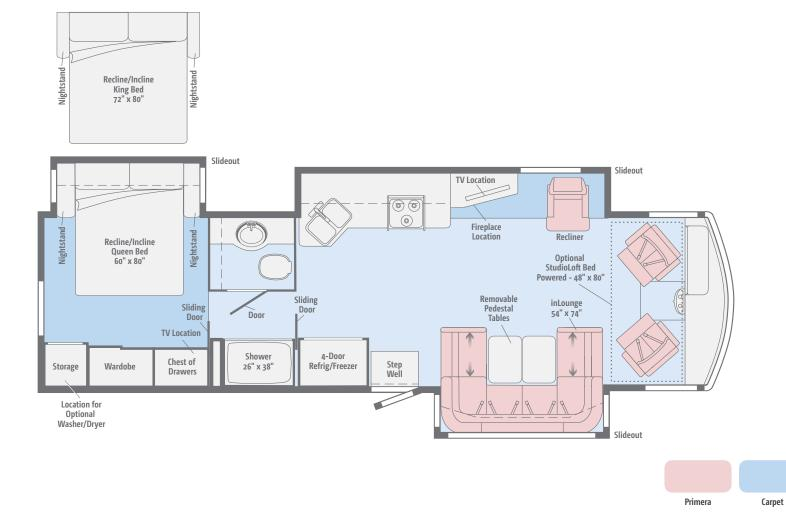






35**G**

Tucked into its own slideout, the inLounge with removable pedestal tables is the perfect place to eat, sleep, or relax before you retire to the powered recline/incline bed.



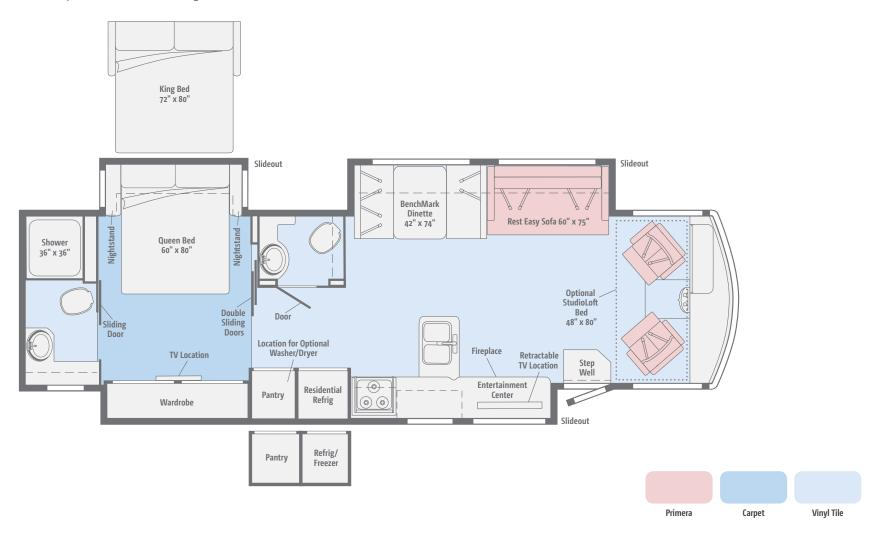
Vinyl Tile





36Z

Three slideouts and an open floorplan welcome you with many of our most desirable amenities, including a bedroom HDTV, fireplace, and residential refrigerator/freezer.







Weights & Measures	33C	35G	36 Z
Length	34'4"	36'2"	37'2"
Exterior Height ¹	12'5"	12'4"	12'4"
Exterior Width ²	8'5.5"	8'5.5"	8'5.5"
Exterior Storage ³ (cu. ft.)	104	115.8	122.2
Awning Length	19'	18'	20'
Interior Height	6'8"	6'8"	6'8"
Interior Width	8'0.5"	8'0.5"	8'0.5"
Freshwater Tank Capacity ⁴ (gal.)	73	80	83
Water Heater Capacity (gal.)	10	10	10
Holding Tank Capacity - Black/Gray ⁴ (gal.)	39/60	38/50	33/41 & 47/44*
LP Capacity⁵ (gal.)	18	18	18
Fuel Capacity (gal.)	80	80	80
GCWR ⁶ (lbs.)	26,000	26,000	26,000
GVWR (lbs.)	22,000	22,000	22,000
GAWR - Front (lbs.)	8,000	8,000	8,000
GAWR - Rear (lbs.)	15,000	15,000	15,000
Wheelbase	220"	228"	242"
Seating Capacity	5	5	7

^{10&}quot; Bluetooth® multimedia radio/rearview/sideview monitor system w/color touch screen, iPod®/ MP3 input, SiriusXM®-ready (includes 90-day trial subscription), AUX, USB

Chassis/house battery radio power switch

Power steering w/tilt wheel

Cruise control

Power mirrors w/defrost and sideview cameras

Map lights

MCD solar/blackout powered front shade

Solar shades and privacy curtains for driver and passenger windows

Defroster fans

Dash workstation w/USB and 12-volt powerpoint

Passenger-side curb view window

Convenience tray

Instrument panel

OPTIONAL EQUIPMENT

Passenger seat w/footrest

Radio w/Satellite SiriusXM®

Ford® F53 Chassis

* The 36Z uses separate black and gray tanks for each bathroom

6.8L Triton® V10 SEFI engine, TorqShift™ 6-speed automatic transmission w/tow/haul, Hydro-Max power brakes, 4-wheel ABS, 175-amp. alternator

7-pin trailer wiring

Trailer Hitch⁶ 5,000-lb. drawbar/500-lb. maximum vertical tongue weight

Automatic hydraulic leveling jacks w/3-position controls

Stylized aluminum wheels

OPTIONAL EQUIPMENT

Rear inner dual valve stem extensions

Cab Conveniences

Cab seats w/two-position armrests, fixed lumbar support, and multi-adjustable slide/recline/swivel

6-way power driver seat

3-point seat belts



Interior

50" HDTV

Amplified digital HDTV antenna system

Wall-mount Stereo System w/AM/FM radio, CD/DVD player, remote

Electric fireplace (35G, 36Z)

LED ceiling lights

Satellite system ready (lounge and bedroom)

Soft vinyl ceiling

MCD solar/blackout roller shades (on select windows)

OnePlace® systems center

Tinted, dual-pane windows

Powered ventilator fan (bedroom 35G, 36Z)

Powered ventilator fan (lounge)

Powered roof vent (bath(s))

Washer/dryer prep

OPTIONAL EQUIPMENT

StudioLoft[™] (powered w/ladder and LED lighting)

Rest Easy® Sofa dual control (33C, 36Z)

Stackable washer/dryer (33C, 35G)

Washer/dryer (36Z)

Winegard® Road Trip P4 automatic satellite TV antenna system

Vinyl tile floor throughout

Galley

Corian® solid-surface countertop, decorative backsplash, and sink covers

Microwave/convection oven w/vented range fan (touch control)

Recessed 3-burner range top w/cover and storage below

Flip-up countertop extension (33C)

2-door residential refrigerator/freezer w/icemaker (36Z)

4-door refrigerator/freezer w/icemaker (33C, 35G)

Pantry (33C, 36Z)

Cold water purification system



WINNEBAGO

OPTIONAL EQUIPMENT

Recessed 3-burner range w/cover and oven

2-door refrigerator/freezer w/icemaker, water filter, 2 Group 31 batteries (36Z)

Bath

Flexible showerhead

Textured glass shower door

Skylight

Porcelain toilet w/foot pedal and sprayer

Water pump switch(es)

Medicine cabinet

Linen cabinet

Assist bar (36Z)

Decorative backsplash

Robe hook(s)

Tissue holder

Towel bar(s)

Towel ring(s)

Bedroom

Queen bed w/innerspring mattress and storage below (33C, 36Z)

Powered queen bed w/Ideal Rest® Nouveau digital comfort control mattress w/remotes (35G)

Headboard

Bedspread, pillows, and shams

32" HDTV

OPTIONAL EQUIPMENT

Powered king bed w/Ideal Rest Nouveau digital comfort control mattress w/remotes (35G)

King Ideal Rest Nouveau digital comfort control mattress w/remotes (33C, 36Z)

King bed w/innerspring mattress and storage below (33C, 36Z)

Queen Ideal Rest Nouveau digital comfort control mattress w/remotes (33C, 36Z)

Exterior

Automatic entrance door steps

Porch light (33C, 35G)

Lighted storage compartments

Premium high-gloss fiberglass skin

KeyOne[™] lock system

Front mud flaps

Ladder

Powered patio awning w/LED lighting and metal wrap

Powered entrance awning w/LED lighting (36Z)

Lower front protective mask

OPTIONAL EQUIPMENT

Entertainment Center 32" HDTV w/adjustable bracket (bracket NA 36Z), 2 speakers

Heating & Cooling System

2 high-efficiency air conditioner heat pumps w/Energy Management System w/ChillGrille™

35,000 BTU low-profile ducted furnace (33C) **40,000 BTU low-profile ducted furnace** (35G, 36Z)

Electrical System

AC/DC electrical distribution system

45-amp. converter/charger (33C, 35G)

50-amp. power cord

5,500-watt Cummins Onan® Marquis Gold™ gas generator

Automatic generator start system (36Z)

Generator/shoreline automatic changeover switch

2 deep-cycle, Group 31 Marine/RV batteries (33C, 35G)

4 deep-cycle, Group 31 Marine/RV batteries (36Z)

Battery disconnect systems (coach and chassis)

PowerLine® Energy Management System

Automatic dual-battery charge control

Auxiliary start circuit

Exterior antenna jack and AC duplex receptacle

1,000-watt inverter (33C, 35G)

2,000-watt inverter/charger (36Z)

Cable TV input

Portable satellite dish hookup

Plumbing System

Service center color-coded labels, pressurized city water hookup w/diverter valve, drainage valves, 10' sewer hose, QuickPort® service connection hatch, exterior wash station w/lighted pump switch

Permanent-mount LP tank w/gauge

On-demand water pump

TrueLevel™ holding tank monitoring system

Winterization Package water heater bypass valve and siphon tube

Heated holding tank compartment

10-gallon 110-volt/LP water heater w/motoraid/auto heater

Gravity water tank fill w/lockable door

Holding tank flushing system (black tank only)

LPG accessory connection (patio area)

Safety

Child seat tether anchor in forward-facing dinette seat (36Z)

LP. smoke. and carbon monoxide detectors

10 BC fire extinguisher

Ground fault interrupter

High-mount brake lamp

Fog lamps

Warranty⁷

12-month/15,000-mile basic limited warranty⁸ 36-month/36,000-mile limited warranty on structure⁸

10-year limited parts-and-labor warranty on roof skin⁸

FOOTNOTES

- The height of each model is measured to the top of the tallest standard feature and is based on the curb weight of a typically equipped unit. The actual height of your vehicle may vary by several inches depending on chassis or equipment variations. Please check with your dealer for further information.
- Floorplans feature a wide-body design over 96." In making your purchase decision, you should be aware that some states restrict access on some or all state roads to 96" in body width. Before making your purchase decision, you should confirm the road usage laws in the states of interest to you.
- The load capacity of your motorhome is designated by weight, not by volume, so you cannot necessarily use all available space when loading your motorhome.
- Capacities are based on measurements prior to tank installation. Slight capacity variations can result due to installation applications.
- Capacities shown are tank manufacturer's listed water capacity (W.C.). Actual filled LP capacity is 80% of listing due to overfilling prevention device on tank.
- Actual towing capacity is dependent on your particular loading and towing circumstances which includes the GVVNR, GAWR, and GCWR as well as adequate trailer brakes. Please refer to the Operator's Manual of your vehicle for further towing information.
- 7. See separate chassis warranty.
- 8. See your dealer for complete warranty information

NA Not Available

Not all items available in combination. See dealer for details.

Winnebagos® continuing program of product improvement makes specifications, equipment, model availability, and prices subject to change without notice. Published content reflects the most current product information at time of printing. Please consult your dealer for individual vehicle features and specifications.













Let us host Adventure



WGOAdventures.com





From RV to personal insurance, Winnebago RV Insurance can provide all the coverage and services you need to feel at home on the road.

For more information: (800) 642-4892

Connect with Winnebago (Click one of the following)











Welcome to GoLife!

Visit our lifestyle blog for motorhome news, personal travelogues, and community stories. **WinnebagoLife.com**



PROGRAM PROGRAM

We back our motorhomes with best-in-class support both before and after the sale:

- 12-month/15,000-mile basic limited warranty
- 36-month/36,000-mile limited warranty on structure
- 10-year limited parts-and-labor warranty on fiberglass roof
- Complimentary 24-hour roadside assistance program

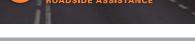


- TripSaver® Fast Track
 Parts guarantees that
 in-stock warranty parts
 ship directly to your
 dealer within 24 hours
- National dealer service network

For more information: WGOService.com







WIT CLUB

Join the Club, Join the Fun

Here's the perfect way to begin your life on the road as the owner of a new Winnebago – by joining the exclusive WIT Club. Start your adventure with other fun-loving WIT Club members from across the country and get the most out of your new Winnebago motorhome.



Members enjoy:

- Caravans and rallies
- Newsletters
- Local and state group activities
- RV travel benefits

See more at WITClub.com



Grand National Rally

Each year, thousands of Winnebago owners descend upon Forest City, Iowa. Rally-goers enjoy an unforgettable week reconnecting with friends, taking tours, participating in activities, and more. Join the adventure next July!

WINNEBAGO

CONTACT US

GENERAL INQUIRIES

Corporate Switchboard (641) 585-3535

CURRENT PRODUCT OWNER AND SERVICE-RELATED INQUIRIES

(800) 537-1885 or@winnebagoind.com

NEW VEHICLE SALES INQUIRIES

sales@winnebagoind.com

FAX

(641) 585-6966

POSTAL ADDRESS

Winnebago Industries, Inc. P.O. Box 152 Forest City, IA 50436

STREET ADDRESS

Winnebago Industries, Inc. 605 West Crystal Lake Road Forest City, IA 50436